ODU MEDI-SNAP[®] FRONT PANEL MOUNT RECEPTACLE, SIZE 1, IP50, 7 CONTACTS, 40° KEY




Part number
 G11MA8-P07QF00-0060

Type of connector
 Front panel mount receptacle

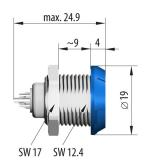
• Size

Number of contacts 7

Keying 40°



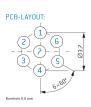
DIMENSIONS











Contact Insert Description

Number of contacts 7

Contact type Sockets
Contact diameter 0.7 mm
Insulator material PEEK
Termination type PCB
Termination diameter 0.5 mm

Reverse gender on request

ODU MEDI-SNAP[®] FRONT PANEL MOUNT RECEPTACLE, SIZE 1, IP50, 7 CONTACTS, 40° KEY



Technical information

Max. creepage and air clearance 0.85 mm distance (Contact

(Contact to contact)

Nominal current single contact 6.0 A IEC 60512-5-2:2002 (DIN EN 60512-5-2:2003)

Nominal current insert (per 3.9 A VDE 0298-4:2003

individual contact)

Test voltage 1.6 kV DC SAE AS 13441:1998 method 3001.1

All shown connectors are rated to a safety extra low voltage (SELV) of less than 50 V AC / 75 V DC, according to IEC 61140:2016 (VDE 0140-1:2016) Protection against electric shock - Common aspects for installation and equipment. In case other standards rule a specific use of the connector, the application specific safety criteria shall be considered first. In this context, lower voltage ratings may be valid. Warning: Danger to life for operating voltages above 50 V AC / 120 V DC!

Mechanical and Environmental data

Degree of protection* IP50

Operating temperature -50°C - 120°C

Mating cycles 5000

*mated & unmated condition

Insulator Materials MEDI-SNAP®

		Standard	Housing - PSU	Insulator - PEEK
 	_			

Flammability rating UL 94 V-0/4.5 V-0/1.5

Operation temperature -50 to +170°C -50 to +250°C

Dielectric strength IEC 60243-1:2013 (VDE 17 kV/mm 19 kV/mm

0303-21:2014)

Comparative figure of the IEC 60112: 2009 (VDE 150 175

creep resistance CTI 0303-11:2010)

Water absorption ASTM D 570:1998 / ISO 0.3 % 0.1 %

62:2008

Sterilization (autoclaving) DIN EN 13060:2019-02 ~ 20 cycles > 200 cycles

Insulation resistance IEC 60512-3-1:2002 $> 1 \times 10^{12} \Omega$

(DIN EN

60512-3-1:2003-01)

ODU MEDI-SNAP[®] FRONT PANEL MOUNT RECEPTACLE, SIZE 1, IP50, 7 CONTACTS, 40° KEY



Material and Surface Treatments

Housing PSU black

Color options Blue

Contact Cu-alloy with gold finish

General information

All shown connectors are defined without breaking capacity (COC) according to IEC 61984:2008 (VDE 0627:2009).

The respective selected ODU connectors with data transfer functionality can transmit common data transmission such as HDMI[®] 2.0, USB[®] 3.2 Gen 1x1, FireWire[®] and eSATA[®], but they are not HDMI[®]-, USB[®]-, FireWire[®]- and eSATA[®]-standard connectors.

ODU MEDI-SNAP® and MINI-SNAP® is UL-approved (E110586).

ODU reserves the right to make changes based on the current state of knowledge without prior notice without being obliged to provide replacement deliveries or refinements of older designs.