# **MORNSUN®**

40W isolated DC/DC converter, Wide input and regulated single output









- Wide 2:1 input voltage range
- High efficiency up to 91%
- No-load power consumption as low as 0.3W
- I/O isolation test voltage: 1.5K VDC
- Output short-circuit, over-voltage, over-current protection
- Operating ambient temperature range: -40°C to +85°C.
- Six-sided metal shielded package
- EN62368 approved

VRB\_LD-40WHR3 series are isolated 40W DC-DC products with 2:1 input voltage. They feature efficiency up to 91%, 1500VDC isolation, operating temperature of -40°C to +85°C, output short circuit protection, over-voltage protection, over-current protection, which make them widely applied in data transmission device, battery power supply device, telecommunication device, distributed power supply system, remote control system, industrial robot fields.

Selection Guide							
			age (VDC)	Ou	Output		Max.
Certification	Part No. <sup>©</sup>	Nominal (Range) Max.®	Voltage (VDC)	Current (mA) Max./Min.	Efficiency <sup>®</sup> (%) Min./Typ.	Capacitive Load(µF)	
	VRB2405LD-40W(H)R3		24 (18-36) 40	05	8000/0	86/88	10000
	VRB2412LD-40W(H)R3	24		12	3333/0	88/90	2700
	VRB2415LD-40W(H)R3	(18-36)		15	2667/0	90/91	1680
<b>6</b> F	VRB2424LD-40W(H)R3			24	1667/0	90/91	680
CE	VRB4812LD-40W(H)R3		48 (36-75) 80	12	3333/0	88/90	2700
	VRB4815LD-40W(H)R3	48 (36-75)		15	2667/0	90/91	1680
	VRB4824LD-40W(H)R3	(55 76)		24	1667/0	90/91	680

#### Notes:

<sup>®</sup>Efficiency is measured In nominal input voltage and rated output load.

Item	Operating Co	Operating Conditions		Тур.	Max.	Unit
	04)/001	VRB2405LD-40W(H)R3		1894/60	1938/100	Λ
Input Current (full load / no-load)	24VDC input	Other outputs		1852/12	1894/25	mA
	48VDC input			926/12	947/25	mA
Reflected Ripple Current	Nominal input	voltage		30	-	ША
Current Voltages (Inc. mags)	24VDC input		-0.7	-	50	
Surge Voltage (1sec. max.)	48VDC input		-0.7		100	
la and the decouple and Docks at an	24VDC input		13	15.5	-	VDC
Input Under-voltage Protection	48VDC input		26	33	-	VDC
Observations No Harrison	24VDC input				18	
Start-up Voltage	48VDC input				36	
Start-up Time	Nominal input	voltage & constant resistance load		10	150	ms
Input Filter				Pi fil	ter	
Hot Plug				Unava	ilable	
	Module on		Ctrl pin	open or pulle	ed high (3.5-1	2VDC)
Ctrl * Modul			Ctrl pin pulled low to GND (0-1.2VDC)			
	Input current v	vhen off		5	10	mA

**MORNSUN®** 

MORNSUN Guangzhou Science & Technology Co., Ltd.

①Use "H" suffix for heat sink mounting, with "H" products EN62368 approved, without "H" products meets EN62368 test standards;

②Exceeding the maximum input voltage may cause permanent damage;

Item	Operating Conditions		Min.	Тур.	Max.	Unit
\/-\ <del>\</del>	VRB2405LD-40W(H)R3 <sup>®</sup>	5%-100% load		. 1		
Voltage Accuracy	Other outputs	0%-100% load	-	±1	±3	
Linear Regulation	Input voltage variation fro	om low to high at full load		±0.2	±0.5	%
Land Danidation	VRB2405LD-40W(H)R3 <sup>©</sup>	5%-100% load			_	
Load Regulation	Other outputs	0%-100% load		±0.5	±l	
Transient Recovery Time	25% load step change,		-	300	500	μs
Transient Response Deviation	nominal input voltage	VRB2405LD-40W(H)R3	-	±5	±8	%
iransieni kesponse Devianon	pa. venage	Other outputs		±3	±5	/6
Temperature Coefficient	Full load				±0.03	%/℃
Ripple & Noise®	20MHz bandwidth, nomin	al input voltage, 100% load	-	50	100	Mv p-p
Trim			-	±10	_	00.4
Over-voltage Protection			110		160	%Vo
Over-current Protection	Input voltage range		110	_	190	%lo
Short-circuit Protection			Hicc	up, continuo	ous, self-reco	very
Note						

Note:

①VRB2405LD-40W(H)R3 0%-100% output voltage accuracy 5% max;

 $@VRB2405LD\text{-}40W(H)R3\ 0\%\text{-}100\%\ Load\ Regulation\ 5\%\ max;}$ 

3The "parallel cable" method is used for Ripple and Noise test, please refer to DC-DC Converter Application Notes for specific information.

General Specification	ons				
Item	Operating Conditions	Min.	Тур.	Max.	Unit
Isolation	Input-output Electric Strength test for 1 minute with a leakage current of 1mA max.	1500			VDC
Insulation Resistance	Input-output resistance at 500VDC	1000			MΩ
Isolation Capacitance	Input-output capacitance at 100KHz/0.1V	-	2000		pF
Operating Temperature	See Fig. 1	-40		+85	°C
Storage Temperature		-55		+125	°C
Storage Humidity	Non-condensing	5		95	%RH
Pin Soldering Resistance Temperature	Soldering spot is 1.5mm away from case for 10 seconds	-		300	°C
Vibration		10-55H	lz, 10G, 30 M	in. along X, Y	and Z
Switching Frequency *	PWM mode		300		KHz
MTBF	MIL-HDBK-217F@25℃	500			K hours
Note:*Switching frequency is meas	sured at full load. The module reduces the switching frequency for ligh	nt load (below	50%) efficiency	y improvemen	t.

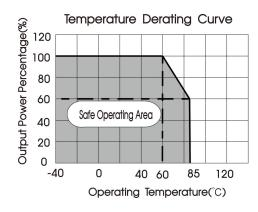
Mechanical Spec	cifications	
Case Material	Aluminum alloy	
	Without heatsink	50.80 x 25.40 x 11.80 mm
Dimensions	With heatsink	51.40 x 26.20 x 16.50 mm
	Without heatsink	26.8g(Typ.)
Weight	With heatsink	36.0g(Typ.)
Cooling Method	Free air convection	

Electromagnetic Compatibility (EMC)					
Emissions	CE		CISPR32/EN55032	CLASS B (see Fig.3-2) for recommended circuit)	
Emissions	RE		CISPR32/EN55032	CLASS B (see Fig.3-2) for recommended circuit)	
	ESD	Other outputs	IEC/EN61000-4-2	Contact ±6KV	perf. Criteria A
Immunity	ESD	VRB2405LD-40W(H)R3	IEC/EN61000-4-2	Contact ±4KV	perf. Criteria B
	RS		IEC/EN61000-4-3	10V/m	perf. Criteria A

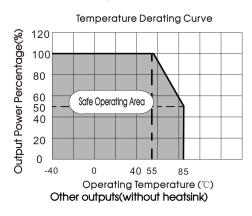


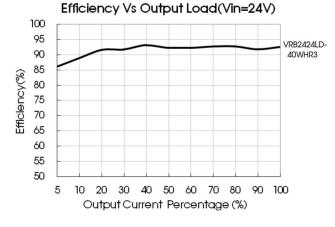
	EFT	Other outputs	IEC/EN61000-4-4	±2KV (see Fig.3-① for recommended circuit)	perf. Criteria A
	EFI	VRB2405LD-40W(H)R3	IEC/EN61000-4-4	±2KV (see Fig.3-① for recommended circuit)	perf. Criteria B
Immunity	C	Other outputs	IEC/EN61000-4-5	line to line ±2KV (see Fig.3-①for recommended circuit)	perf. Criteria A
,	Surge	VRB2405LD-40W(H)R3	IEC/EN61000-4-5	line to line ±2KV (see Fig.3-①for recommended circuit)	perf. Criteria B
	CS	Other outputs	IEC/EN61000-4-6	10 Vr.m.s	perf. Criteria A
	Co	VRB2405LD-40W(H)R3	IEC/EN61000-4-6	3 Vr.m.s	perf. Criteria A

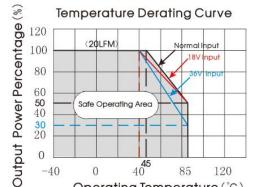
## Typical Characteristic Curves



#### Other outputs(with heatsink)







VRB2405LD-40WHR3

Operating Temperature (°C)

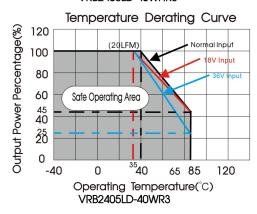
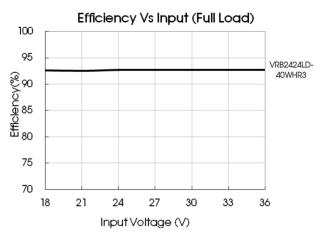
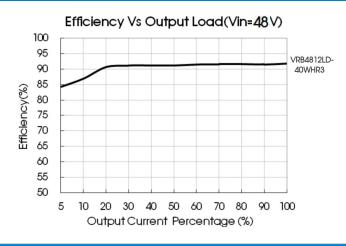
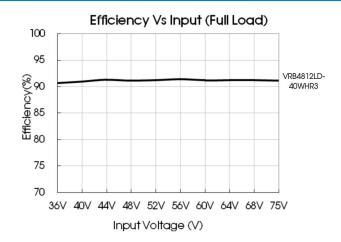


Fig. 1



# **MORNSUN®**



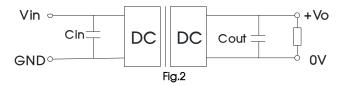


### Design Reference

#### Typical application

All DC-DC converters of this series are tested before delivery using the recommended circuit shown in Fig. 2.

Input and/or output ripple can be further reduced by appropriately increasing the input & output capacitor values Cin and Cout and/or by selecting capacitors with a low ESR (equivalent series resistance). Also make sure that the capacitance is not exceeding the max. capacitive load value of the product.



output voltage	Cout	Cin
(VDC)	(µF)	(µF)
5/12/15/24	100	

#### **EMC solution-recommended circuit**

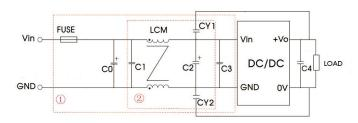
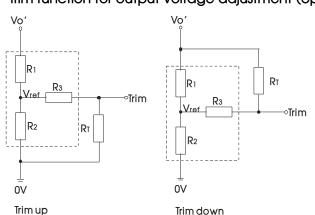


Fig. 3 Notes:For EMC tests we use Part ① in Fig. 3 for immunity and part ② for emissions test. Selecting based on needs.

#### Parameter description

Model	Vin:24V	Vin:48V
FUSE		ing to actual input current
C0	680µF/50V	680µF/100V
C1, C3	4.7µF/50V	4.7µF/100V
C2	330µF/50V	330µF/100V
C4	Refer to the	Cout in Fig.2
LCM		nmended to use JN's FL2D-30-222
CY1, CY2	2.2n	F/2KV

#### Trim function for output voltage adjustment (open if unused)



Calculation formula of Trim resistance:

up: 
$$RT = \frac{dR_2}{R_2 - a} - R_3$$
  $a = \frac{VTeT}{Vo' - Vref} \cdot R_1$   
down:  $RT = \frac{dR_1}{R_1 - a} - R_3$   $a = \frac{Vo' - Vref}{Vref} \cdot R_2$ 

RT = Trim Resistor value; a = self-defined parameter Vo' = desired output voltage

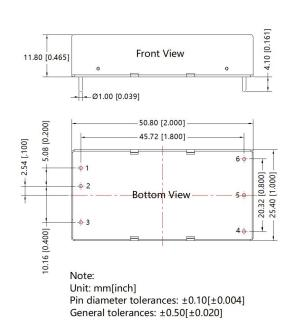
TRIM resistor connection (dashed line shows internal resistor network)

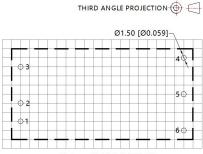
Trim down

Vout(VDC)	R1( <b>K</b> Ω)	<b>R2(K</b> Ω)	<b>R3(K</b> Ω)	Vref(V)
05	2.880	2.87	10	2.5
12	11.000	2.87	15	2.5
15	14.494	2.87	15	2.5
24	24.872	2.87	15	2.5

- 4. The products do not support parallel connection of their output
- 5. For additional information please refer to DC-DC converter application notes on <a href="https://www.mornsun-power.com">www.mornsun-power.com</a>

## VRB\_LD-40WR3(without heatsink) Dimensions



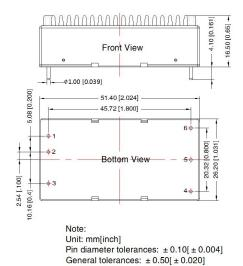



Note: Grid 2.54\*2.54mm

F	Pin-Out		
Pin	Function		
1	Vin		
2	GND		
3	Ctrl		
4	Trim		
5	0V		
6	+Vo		



### VRB\_LD-40WHR3(with heatsink) Dimensions





Note : Grid 2.54\*2.54mm

Pin-Out	
Pin	Function
1	Vin
2	GND
3	Ctrl
4	Trim
5	0V
6	+Vo

#### Notes:

- 1. For additional information on Product Packaging please refer to <a href="https://www.mornsun-power.com">www.mornsun-power.com</a>. Packaging bag number: 58200035(without heat sink); 58200051(with heat sink);
- 2. The maximum capacitive load offered were tested at input voltage range and full load;
- 3. Unless otherwise specified, parameters in this datasheet were measured under the conditions of Ta=25°C, humidity<75%RH with nominal input voltage and rated output load;
- 4. All index testing methods in this datasheet are based on company corporate standards;
- 5. We can provide product customization service, please contact our technicians directly for specific information;
- 6. Products are related to laws and regulations: see "Features" and "EMC";
- Our products shall be classified according to ISO14001 and related environmental laws and regulations, and shall be handled by qualified units.

# Mornsun Guangzhou Science & Technology Co., Ltd.

Address: No. 5, Kehui St. 1, Kehui Development Center, Science Ave., Guangzhou Science City, Huangpu District, Guangzhou, P. R. China Tel: 86-20-38601850 Fax: 86-20-38601272 E-mail: info@mornsun.cn www.mornsun-power.com

**MORNSUN®** 

MORNSUN Guangzhou Science & Technology Co., Ltd.