

Wide input voltage, non-isolated & regulated single output



FEATURES

- Ultra-thin SMD Package, thickness≤3.5mm
- High efficiency up to 95%
- No-load input current as low as 0.2mA
- Operating ambient temperature range: -40°C to

+85°C

- Output short-circuit protection
- EN62368 approved

K78_JT-500R3 series are high efficiency switching regulators. The converters feature high efficiency, low loss and short-circuit protection in a compact SMD package. These products are widely used in applications such as industrial control, instrumentation and electric power.

Selection (Guide					
		Input Voltage (VDC)* Output		Dutput	Full Load	Capacitive
Certification	Part No.	Nominal (Range)	Voltage (VDC)	Current (mA) Max.	Efficiency (%) Typ. Vin Min. / Vin Max.	Load(µF) Max.
	K7803JT-500R3	24 (4.75-36)	3.3	500	86/80	680
-	K7805JT-500R3	24 (6.5-36)	5	500	90/84	680
CE	K7809JT-500R3	24 (12-36)	9	500	93/90	680
	K7812JT-500R3	24 (15-36)	12	500	94/91	680
	K7815JT-500R3	24 (19-36)	15	500	95/93	680

Note: * For input voltage exceeding 30 VDC, an input capacitor of 22uF/50V is required.

Input Specification	าร					
Item	Operating Conditions	Min.	Тур.	Max.	Unit	
No-load Input Current 0.2 1.5				1.5	mA	
Reverse Polarity at Input			Avoid / Not protected			
Input Filter			Capacitance filter			
	Module on	Ctrl pin o	Ctrl pin open or pulled high (TTL 3.2-8VDC)			
Ctrl*	Module off	Ctrl pi	Ctrl pin pulled low to GND (0-0.8VD(
	Input current when off	-	30	100	μA	

Note: * The Ctrl pin voltage is referenced to input GND.

Output Specifications						
Item	Operating Conditions	Operating Conditions		Тур.	Max.	Unit
Voltago Apourgov	Full load input voltage range	3.3 VDC output		±2	±4	%
Voltage Accuracy	Full load, input voltage range	Others		±2	±3	
Linear Regulation	Full load, input voltage range	Full load, input voltage range		±0.2	±0.4	
Load Regulation	Nominal input voltage, 10%	3.3/5VDC output		±0.6		%
	-100% load	Others		±0.3		
Ripple & Noise*	20MHz bandwidth, nominal	3.3 VDC output, 20% -100% load		20	50	mVp-p
	input voltage	Others, 10% -100% load		20	50]

MORNSUN®

MORNSUN GUANGZHOU SCIENCE & TECHNOLOGY CO., LTD.

2019.10.22-A/3 Page 1 of 5

DC/DC Converter K78_JT-500R3 Series

MORNSUN[®]

Temperature Coefficient Full load		 	±0.03	%/ ℃
Transient Response Deviation	Newingting type of the set of the set	 ±50	±200	mV
Transient Recovery Time Nominal input voltage, 25% load step change		 0.2	1	ms
Short-circuit Protection Input voltage range		Continuous,	self-recovery	

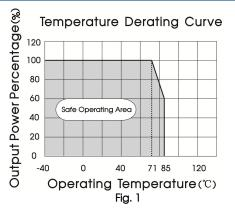
Notes: * 1. The "parallel cable" method is used for Ripple and Noise test, please refer to DC-DC Converter Application Notes for specific information; 2. With light loads at or below 20%, Ripple & Noise for 3.3V output parts increase to 100mVp-p max, and a load below 10% for 5V/9V/12V/15V output parts levels increase to 150mVp-p max.

General Specificatio	ns				
Item	Operating Conditions	Min.	Тур.	Max.	Unit
Operating Temperature	See Fig. 1	-40		+85	°C
Storage Temperature		-55		+125	C
Storage Humidity	Non-condensing	5		95	%RH
Reflow Soldering Temperature		time≤60s o	over 217℃. F	aximum dura or actual ap EC J-STD-020	plication,
Switching Frequency	Full load, nominal input		700		KHz
MTBF	MIL-HDBK-217F@25°C	2000			K hours

Mechanical Specific	Mechanical Specifications		
Dimensions	12.50 x 13.50 x 3.50mm		
Weight	0.9g (Typ.)		
Cooling Method	Free air convection		

Electron	Electromagnetic Compatibility (EMC)					
Emissions	CE	CISPR32/EN55032	CLASS B (see Fig. 4-2) for recommended circuit)			
ETTISSIOTIS	RE	CISPR32/EN55032	CLASS B (see Fig. 4-2) for recommended circuit)			
	ESD	IEC/EN 61000-4-2	Contact ±4KV	perf. Criteria B		
	RS	IEC/EN 61000-4-3	10V/m	perf. Criteria A		
Immunity	EFT	IEC/EN 61000-4-4	$\pm 1 \text{KV}$ (see Fig. 4-(1) for recommended circuit)	perf. Criteria B		
	Surge	IEC/EN 61000-4-5	line to line ± 1 KV (see Fig. 4- $\textcircled{1}$ for recommended circuit)	perf. Criteria B		
	CS	IEC/EN 61000-4-6	3Vr.m.s	perf. Criteria A		

Typical Characteristic Curves

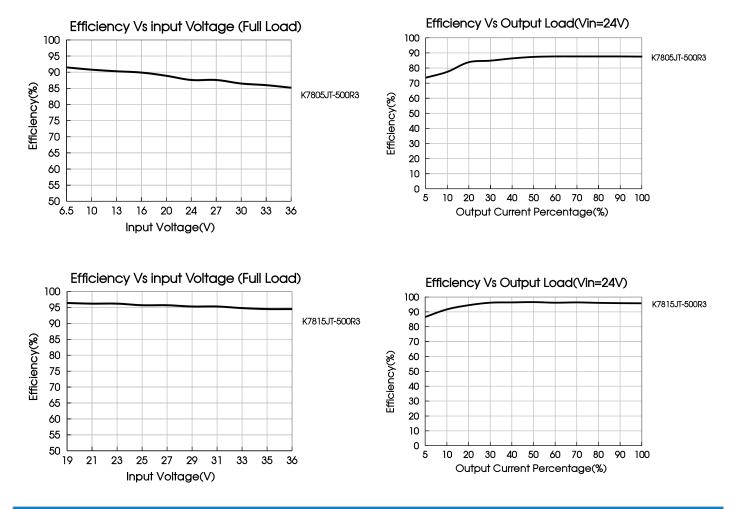


MORNSUN®

MORNSUN GUANGZHOU SCIENCE & TECHNOLOGY CO., LTD.

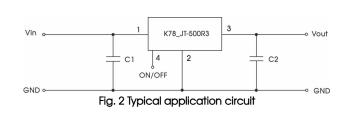
2019.10.22-A/3 Page 2 of 5





Design Reference

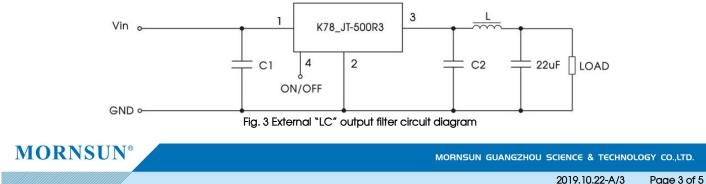
1. Typical application



Part No.	C1 (ceramic capacitor)	C2 (ceramic capacitor)
K7803JT-500R3		22µF/10V
K7805JT-500R3	-	22µF/16V
K7809JT-500R3	10µF/50V	22µF/25V
K7812JT-500R3	1	22µF/25V
K7815JT-500R3	1	22µF/25V
	Table 1	1

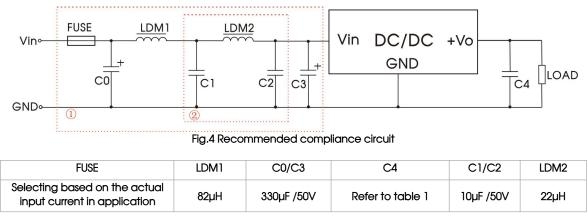
Notes:

- 1. The required C1 and C2 capacitors must be connected as close as possible to the terminals of the module;
- 2. Refer to Table 1 for C1 and C2 capacitor values. For certain applications, increased values and/or tantalum or low ESR electrolytic capacitors may also be used instead;
- 3. Converter cannot be used for hot swap and with output in parallel;
- 4. To further reduce the output ripple and noise, we suggested the use of a "LC" filter at the output terminals, with an inductor value (L) of 10µH-47µH.





2. EMC Compliance circuit



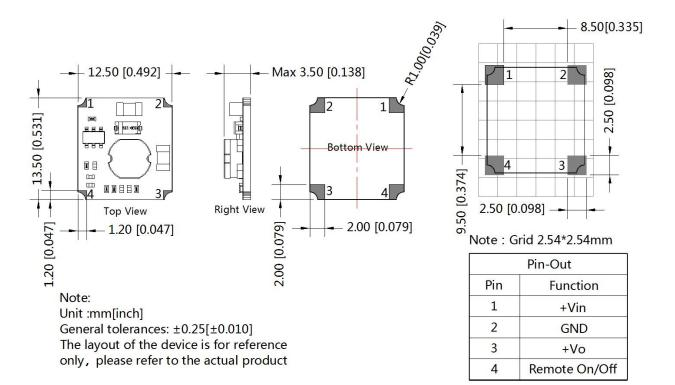
Note: For EMC tests we use Part ① in Fig. 4 for immunity and part ② for emissions test. Selecting based on needs.

3. For additional information please refer to DC-DC converter application notes on

www.mornsun-power.com

Dimensions and Recommended Layout

THIRD ANGLE PROJECTION



MORNSUN[®]

MORNSUN GUANGZHOU SCIENCE & TECHNOLOGY CO.,LTD.

2019.10.22-A/3 Page 4 of 5



Notes:

- 1. For additional information on Product Packaging please refer to <u>www.mornsun-power.com</u>. Packaging bag number: 58210078;
- 2. The maximum capacitive load offered were tested at nominal input voltage and full load;
- 3. Unless otherwise specified, parameters in this datasheet were measured under the conditions of Ta=25°C, humidity<75% with nominal input voltage and rated output load;
- 4. All index testing methods in this datatable are based on our company corporate standards;
- 5. We can provide product customization service, please contact our technicians directly for specific information;
- 6. Products are related to laws and regulations: see "Features" and "EMC";
- 7. Our products shall be classified according to ISO14001 and related environmental laws and regulations, and shall be handled by qualified units.

MORNSUN Guangzhou Science & Technology Co., Ltd.

Address: No. 5, Kehui St. 1, Kehui Development Center, Science Ave., Guangzhou Science City, Huangpu District, Guangzhou, P. R. ChinaTel: 86-20-38601850Fax: 86-20-38601272E-mail: info@mornsun.cnwww.mornsun-power.com

MORNSUN[®]

MORNSUN GUANGZHOU SCIENCE & TECHNOLOGY CO., LTD.

2019.10.22-A/3 Page 5 of 5