MORNSUN®

1W isolated DC-DC converter
Fixed input voltage, unregulated dual output









- Continuous short-circuit protection
- No-load input current as low as 5mA
- Operating ambient temperature range: -40 $^{\circ}{\rm C}$ to +105 $^{\circ}{\rm C}$
- High efficiency up to 85%
- Compact SMD package
- I/O isolation test voltage 3k VDC
- Industry standard pin-out
- IEC62368, UL62368, EN62368 approved

E05_XT-1WR3 series are specially designed for applications where two isolated voltage is required in a distributed power supply system. They are suitable for: pure digital circuits, low frequency analog circuits, relay-driven circuits and data switching circuits.

Certification		Input Voltage (VDC) Output		Full Load	Capacitive	
	Part No.	Nominal (Range)	Voltage (VDC)	Current(mA) Max./Min.	Efficiency (%) Min./Typ.	Load*(µF) Max.
UL/CE/CB	E0505XT-1WR3		±5	±100/±10	78/82	1200
	E0509XT-1WR3		±9	±56/±6	79/83	470
	E0512XT-1WR3	5 (4.5-5.5)	±12	±42/±5	79/83	220
	E0515XT-1WR3	(4.0-0.0)	±15	±34/±4	79/83	220
	E0524XT-1WR3		±24	±21/±3	81/85	100

Note: * The specified maximum capacitive load for positive and negative output is identical

ltem	Operating Condition	Operating Conditions			Max.	Unit	
Input Current (full load / no-load)		5VDC output	-	244/5	257/10		
	5VDC input	9VDC/12VDC output	-	241/12	254/20	mA	
		15VDC/24VDC output	-	241/18	254/30		
Reflected Ripple Current*		·		15		mA	
Surge Voltage (1sec. max.)	5VDC input		-0.7		9	VDC	
Input Filter				Capacit	ance filters		
Hot Plug					Unavailable		

Item	Operating Conditions		Min.	Тур.	Max.	Unit
Voltage Accuracy		See output regulation curve(Fig. 1)				
Linear Regulation	Input voltage change: ±			1.2	%/%	
Load Regulation		5VDC output		10	15	%
		9VDC output		8	10	
	10%-100% load	12VDC output		7	10	
		15VDC output		6	10	
		24VDC output		5	10	
Dinale 9 Neise*	OOM I be somethed although	Other output		30	75	mVp-p
Ripple & Noise*	20MHz bandwidth	24VDC output		50	100	
Temperature Coefficient	Full load		±0.02		%/℃	
Short-circuit Protection				Continuous,	self-recovery	/

Note: * The "parallel cable" method is used for Ripple and Noise test, please refer to DC-DC Converter Application Notes for specific information.

MORNSUN®

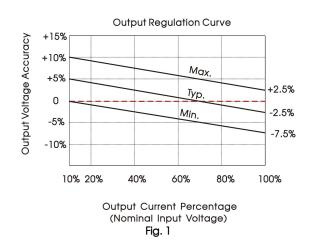
MORNSUN GUANGZHOU SCIENCE & TECHNOLOGY CO.,LTD.

Item	Operating Conditions	Min.	Тур.	Max.	Unit	
Isolation	Input-output Electric strength test for 1 minute with a leakage current of 1mA max.	3000			VDC	
Insulation Resistance	Input-output resistance at 500VDC	1000			MΩ	
Isolation Capacitance	Input-output capacitance at 100kHz/0.1V		20		pF	
Operating Temperature	Derating when operating temperature≥100°C (see Fig. 2)	-40		105		
Storage Temperature		-55	-	125	°C	
Case Temperature Rise	Ta=25℃		15	-		
Storage Humidity	Non-condensing	-		95	%RH	
Reflow Soldering Temperature*		Peak temp. over 217°C	≤245° C, max	imum duratio	n time≤60s	
Switching Frequency	Full load, nominal input voltage	-	270	-	KHz	
MTBF	MIL-HDBK-217F@25℃	3500		_	K hours	
Moisture Sensitivity Level (MSL) IPC/JEDEC J-STD-020D.1 Level 1						

Mechanical Specifications						
Case Material	Black plastic; flame-retardant and heat-resistant (UL94-V0)					
Dimensions	15.24 x 11.40 x 7.25 mm					
Weight	1.4g (Typ.)					
Cooling Method	Free air convection					

Electromagnetic Compatibility (EMC)						
Francisco	CE	CISPR32/EN55032	CLASS B (see Fig. 5 for recommended circuit)			
Emissions	RE	CISPR32/EN55032	CLASS B (see Fig. 5 for recommended circuit)			
Immunity	ESD	IEC/EN61000-4-2	Air ±8kV , Contact ±4kV perf. Criteria B			

Typical Characteristic Curves



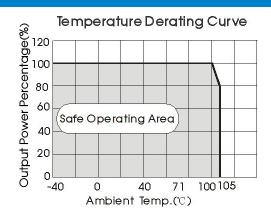
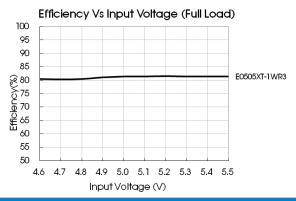
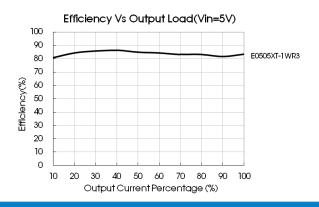


Fig. 2







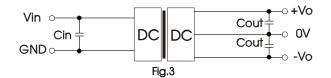
Design Reference

1. Typical application circuit

Input and/or output ripple can be further reduced, by connecting a filter capacitor from the input and/or output terminals to ground as shown in Fig.3.

Choosing suitable filter capacitor values is very important for a smooth operation of the modules, particularly to avoid start-up problems caused by capacitor values that are too high. For recommended input and output capacitor values refer to Table 1.

The simplest device for output voltage regulation, over-voltage and over-current protection is a linear voltage regulator with overheat protection that is connected to the input or output end in series (see Fig. 4).



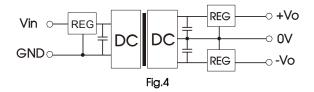


Table 1: Recommended capacitive load value table

Vin(VDC)	Cin(µF)	Vo (VDC)	Cout(µF)
		±5	4.7
5 4.7	47	±9	2.2
	4.7	±12	1
		±15/±24	1

2. EMC (CLASS B) compliance circuit

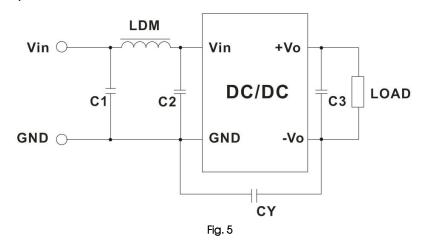


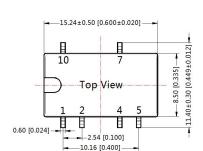
Table 2: EMC recommended circuit value table

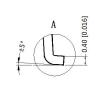
	Output v	oltage(VDC)	5/9	12/15/24		
		C1/C2	4.7µF /25V	4.7µF /25V		
Input voltage 5VDC	voltage	СУ		1nF/4KVDC VISHAY HGZ102MBP TDK CD45-E2GA102M-GKA		
		C3	Refer t	o the Cout in table 1		
		LDM	6.8µH	6.8µH		

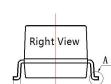
Note: In the case of actual use, the requirements for emissions are high, it is subject to CY.

3. For additional information, please refer to DC-DC converter application notes on www.mornsun-power.com

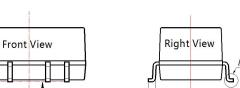
Dimensions and Recommended Layout







-0.95 [0.037]



Note:

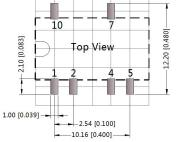
-7.25 [0.285]--

Unit: mm[inch]

___ 0.10 ·

Pin section tolerances: $\pm 0.10[\pm 0.004]$ General tolerances: $\pm 0.25[\pm 0.010]$

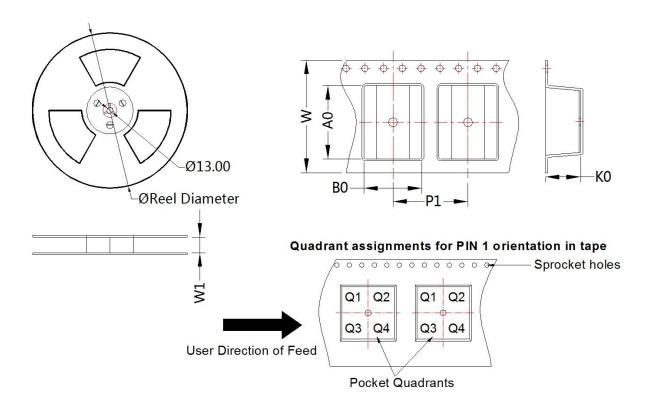
THIRD ANGLE PROJECTION 💮 🔾



Note: Grid 2.54*2.54mm

Pin-	Out
Pin	Function
1	GND
2	Vin
4	0V
5	-Vo
7	+Vo
10	NC

NC: Pin to be isolated from circuitry



Device	Package Type	Pin	SPQ	Reel Diameter (mm)	Reel Width W1 (mm)	A0 (mm)	B0 (mm)	K0 (mm)	P1 (mm)	W (mm)	Pin1 Quadrant
E05_XT-1WR3	SMD	6	500	330.0	24.5	15.64	12.4	7.45	16.0	24.0	Q1

Notes:

- For additional information on Product Packaging please refer to <u>www.mornsun-power.com</u>. Tube Packaging bag number: 58210023, Roll Packaging bag number: 58210034;
- If the product is not operated within the required load range, the product performance cannot be guaranteed to comply with all parameters in the datasheet;
- 3. The maximum capacitive load offered were tested at input voltage range and full load;
- 4. Unless otherwise specified, parameters in this datasheet were measured under the conditions of Ta=25°C, humidity<75%RH with nominal input voltage and rated output load;
- 5. All index testing methods in this datasheet are based on our company corporate standards;
- 6. We can provide product customization service, please contact our technicians directly for specific information;
- 7. Products are related to laws and regulations: see "Features" and "EMC";
- 8. Our products shall be classified according to ISO14001 and related environmental laws and regulations, and shall be handled by qualified units.

MORNSUN Guangzhou Science & Technology Co., Ltd.

Address: No. 5, Kehui St. 1, Kehui Development Center, Science Ave., Guangzhou Science City, Huangpu District, Guangzhou, P. R. China Tel: 86-20-38601850 Fax: 86-20-38601272 E-mail:info@mornsun.cn www.mornsun-power.com

MORNSUN®

MORNSUN GUANGZHOU SCIENCE & TECHNOLOGY CO.,LTD.